

Scrapbooking Theme – St. Patrick's Day

Description


Most people know St. Patrick's Day as a holiday where you can drink green beer and wear shamrocks. However, the holiday has a long and rich history. St. Patrick's Day is a religious holiday that celebrates the patron saint of Ireland. It is also a cultural holiday that celebrates all things Irish. The holiday is celebrated on March 17th, which is the day that Saint Patrick died. Saint Patrick was a missionary who is credited with bringing Christianity to Ireland. He is also the patron saint of Ireland.

Although St. Patrick's Day is celebrated by people of all religions and nationalities, it is a day that has special meaning for Irish people and Catholics around the world. It is also the time to remember the Irish people who have been affected by conflict, poverty and emigration. It is a day to celebrate the strength and resilience of the Irish people, and to show solidarity with those who are struggling.

There are many traditional celebrations associated with St. Patrick's Day across the world. Of course, no St. Patrick's Day celebration would be complete without some traditional Irish food. Irish dishes such as shepherd's pie, corned beef and cabbage, and Irish soda bread are all popular choices. And, of course, no meal would be complete without a pint of Guinness! Whether you're Irish or not, St. Patrick's Day is a fun and festive holiday that is enjoyed by all. Here are a couple of fun, fabulous and lovely layouts showing how they celebrated St. Patrick's Day. They're sure to get you in the spirit and get your creative juices flowing!

Shamrock and Leprechauns

Some people believe that the shamrock and leprechauns can bring them good luck. In Irish folklore, the shamrock is a magical plant that can protect people from harm. The leprechaun is a mischievous creature that is said to hide a pot of gold at the end of the rainbow. Many people believe that if you find a leprechaun's pot of gold, you will be lucky for the rest of your life. Whether or not you believe in the power of the shamrock and leprechaun, there's no denying that these symbols of Irish culture are fun to celebrate on St. Patrick's Day.




Layout by Susan



Page by **Pam**



Layout by Cloverlady



Project by Patjohnson

Wearing Green

One of the most popular ways to celebrate St. Patrick's Day is by wearing green. This is because green is the color of the Irish flag. It is a tradition that dates back centuries. It is also said that if you wear green, you will be invisible to leprechauns. Whether or not that is true, we can't say for sure. But what we do know is that wearing green is a fun way to show your Irish pride. So, if you're looking to get into the St. Patrick's Day spirit, be sure to wear green!



Layout by Grammy Scrapper



Page by <u>Jean</u>



Layout by Cassie

Green Desserts

Going green doesn't have to stop at your wardrobe on St. Patrick's Day. You can also show your Irish pride with some delicious green desserts. These festive and colorful sweet treats are perfect for St. Patrick's Day celebration. No matter what type of green dessert you're looking for, there's sure to be something to suit your taste. So go ahead and indulge in something sweet this holiday!



Project by Ozelle




Layout by Aimee

Parade, Party and Drinks

For those who enjoy a more physical activity, parade watching is a popular option. Many cities and towns host their own St. Patrick's Day parade, which typically features a wide variety of Irish-themed floats and costumes. Of course, no St. Patrick's Day celebration would be complete without party and music, and plenty of green beer and other festive drinks!



Page by Patti



Layout by Betty https://scrapbookcampus.com



You might want to sprinkle some magic dust

all over your St-Patrick projects, but we don't have a large supply of that. However, you can scatter some lucky horseshoes, or four-leaf clovers. Maybe it will do the same? These confetti are perfect for

scattering wherever you want.

Click HERE to get these four sets of confetti.

Date Created March 1, 2023 Author rizzi1108