

Scrapbooking Theme - Snowman

#### **Description**

The weather is getting colder, and sending some chilly winter vibes. And what better way to enjoy the snow than making our very own version of a snowman. Typically, a snowman consists of three large snowballs of different sizes. It has some added stuff for facial features and sometimes, people even put hats and scarves to make their snowmen look more adorable.

Kids and even adults alike find it fun to build a snowman. It's a classic winter activity that's not just free but also helps in developing creativity and teamwork. It can also become a way to reconnect and get closer with your loved ones. It may be an old tradition but it's is still popular up to these days.

When was the first time you tried building your own snowman? Did you enjoy it? Does your family do this activity every winter? Tell that story by creating a fun scrapbook project featuring your snowman experience. Here are some great layouts to inspire you.

#### **Snowman Art & Decors**

Sometimes, it's just too cold outside that you just want to stay indoors as much as possible. But worry not! There are still other ways to create your own snowman and one example is by making adorable snowman art and decors. You just need to be creative!



Layout by Nylene Motherbambi



Project by Rice8994



Layout by **Janet** 



Page by **StephD** 



Layout by **Christy** 

## **Snowman Treats**

After a hard time creating your art projects, isn't it better to take a break and have some snacks? If you even can't get enough of your 'snowman' thoughts, then why not enjoy some treats or bake some cookies with the face of a smiling snowman!



Project by Liz



Layout by **Doreena** 



Page by **Cassie** 



Layout by **Monique** 

# **Building a Snowman**

Gather your family or your close friends. Have some fun and start your annual tradition of building a snowman. If it's not a usual thing to you, then maybe it's time to reconsider and try it this year. It's going to be a fun and memorable experience.




Project by **Joanne** 




Layout by **DeannaJ** 

## **Picture Taking with Snowman**

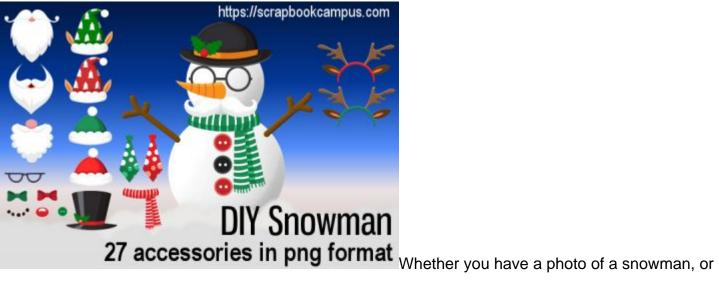
Once you've built your desired snowman, do you know what could be the next thing to do? Of course, taking a picture with it! Whether it's for remembrance or just a proud moment that you want to keep in your memory, it's best to have a photo and be reminded of your awesome creative work.



Page by **AuntyT** 



Layout by Cindy312



not, you can now create your own decorative element using this snowman with various accessories. Mix and match the elements for a different result every time!

**Click HERE** to get your DIY snowman.

Date Created
December 1, 2020
Author
rizzi1108